

SDB310WAUF

Schottky Barrier Diode

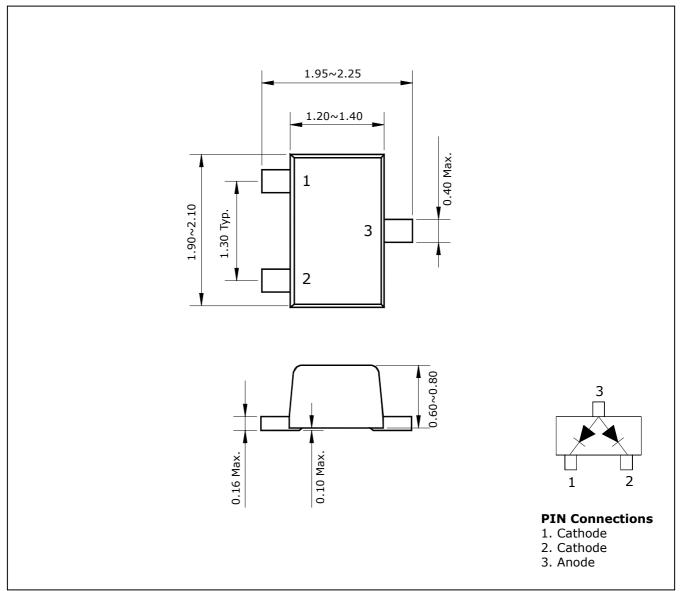
Features

- Low V_F (Max. 0.5V @ 30mA)
- \bullet Low I_R (Max. 1 $\mu\!\mathrm{A}$ @ 30V)
- High reliability

Ordering Information

Type No.	Marking	Package Code	
SDB310WAUF	DB2	SOT-323F	

Outline Dimensions unit: mm



KSD-3045-001 1

SDB310WAUF

Absolute maximum ratings

Ta=25°C

Characteristic	Symbol	Rating	Unit
Reverse voltage	V_R	30	V
Forward current	${ m I}_{\sf F}$	200	mA
Non-repetitive peak forward current	${ m I}_{\sf FSM}$ *	2	А
Power dissipation	P _D	150	mW
Junction temperature	T _j	150	°C
Storage temperature range	T_{stg}	-55 ~ 150	°C

^{* 60}Hz , 1 cycle.

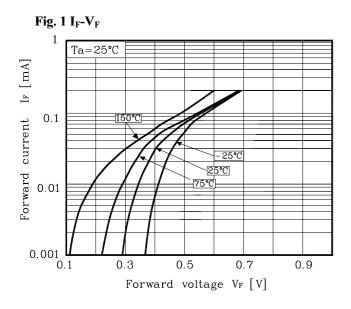
Electrical Characteristics

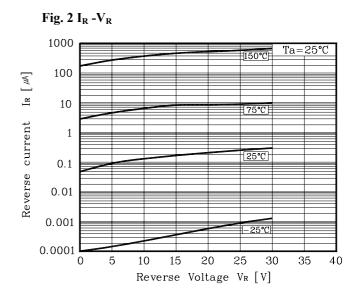
Ta=25°C

Characteristic	Symbol	Test Condition	Min.	Typ.	Max.	Unit
Forward voltage	V _{F 1}	$I_F=10mA$	1	ı	0.4	V
	V _{F 2}	I _F =30mA	-	1	0.5	V
Reverse current	I_{R}	V _R =30V	-	-	1	μΑ
Total capacitance	C _T	V _R =1V, f=1MHz	-	10	-	pF

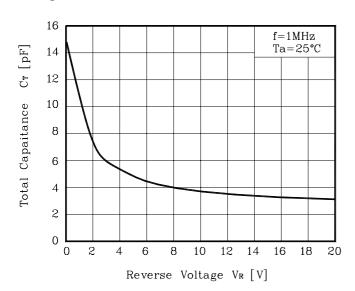
KSD-3045-001 2

Electrical Characteristic Curves









The AUK Corp. products are intended for the use as components in general electronic equipment (Office and communication equipment, measuring equipment, home appliance, etc.).

Please make sure that you consult with us before you use these AUK Corp. products in equipments which require high quality and / or reliability, and in equipments which could have major impact to the welfare of human life(atomic energy control, airplane, spaceship, transportation, combustion control, all types of safety device, etc.). AUK Corp. cannot accept liability to any damage which may occur in case these AUK Corp. products were used in the mentioned equipments without prior consultation with AUK Corp..

Specifications mentioned in this publication are subject to change without notice.

KSD-3045-001 3