

RELAY SIGNAL RELAY THRU-HOLE-RT2 R SERIES

INTRODUCTION:

Adam Tech RT2 relays are small signal level relays whose footprint matches a standard 16 pin DIP socket and are available with coil voltages from 5~48VDC. These 2 form C relays are designed for all signal applications up to 2 amps, such as security equipment, test equipment and medical equipment

FEATURES:

High sensitivity: 200 mW nominal operating power.

2 Amp switching capability Power consumption of 200mW

High mounting density on P.C.board by small size and light weight.

Sealed construction.

SPECIFICATIONS:

ELECTRICAL:

Contact arrangement: 2 Form C

Contact material: Gold clad, Silver Alloy

Contact Rating (Resistive load): 1A @ 120V AC

2A @ 30V DC

Max. Switching Voltage: 120V AC / 30V DC Max. Switching Power: 100VA / 60W Contact resistance: 100 m Ω max. Initial

Insulation resistance: 100 M Ω min. @ 500V DC

Dielectric withstanding voltage:

Between Coil & Contact: 500V AC 50/60Hz for 1 min. Between Contacts: 1000V AC 50/60Hz for 1 min.

Operating time: 6 ms max. Release time: 4 ms max.

Electrical Life: 100,000 Operations (at rated load)

MECHANICAL:

Vibration resistance (Endurance): 1.5mm Double Amplitude 10-55Hz

Shock resistance: 10G min.

Mechanical Life: 10,000,000 Operations (no load)

TEMPERATURE RATING:

Ambient temperature: -40°C to +85°C

PACKAGING:

Anti-ESD plastic tubes

Tape & Reel

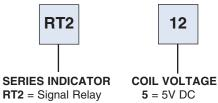
SAFETY AGENCY APPROVALS:

cUL Recognized File No. E305638





ORDERING INFORMATION SIGNAL RELAY



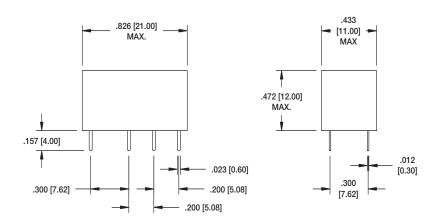
6 = 6V DC 12 = 12V DC 24 = 24V DC 48 = 48V DC

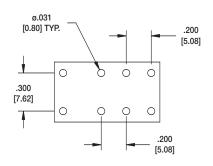


RELAY

SIGNAL RELAY THRU-HOLE RT2 R SERIES

RT2 SERIES

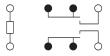






RT2-24

Recommended PCB Layout



Schematic

Nominal Voltage V DC	Pick-up Voltage V DC (max.)	Drop-out Voltage V DC (min.)	Nominal Operating Current mA (±10%)	Coil Resistance (±10%)	Nominal Operating Power mW	Max allowable Voltage V DC
5	3.5	0.5	40	125	200	10
6	4.2	0.6	33.3	180	200	12
12	8.4	1.2	16.7	720	200	24
24	16.8	2.4	8.3	2,880	200	48
48	33.6	4.8	6.3	7,680	300	86