
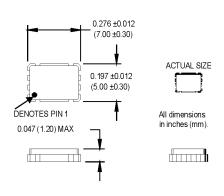
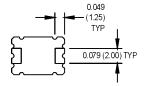
## PMX Surface Mount Crystals 5.0 x 7.0 x 1.2 mm



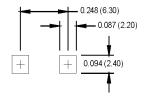


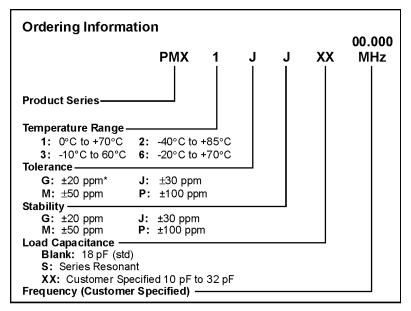












<sup>\*±20</sup> ppm stability available over -10°C to +60°C operating temperature only

## **Electrical Specifications**

PARAMETERS	VALUE
Frequency Range*	9.800 to 100.000 MHz
Tolerance @ +25°C	See Table Above
Stability	See Table Above
Aging	±5 ppm/yr. Max.
Shunt Capacitance	7 pF Max.
Load Capacitance	18 pF Std.
Standard Operating Conditions	0°C to +70°C
Equivalent Series Resistance (ESR), Max.	
Fundamental (AT-cut)	
9.800 to 12.000 MHz	80 Ω
12.000 to 40.000 Mhz	50 Ω
Third Overtones (AT-cut)	
40.000 to 100.000 MHz	80 Ω
Drive Level	100 μW Max.
Mechanical Shock	MIL-STD-202, Method 213, C
Vibration	MIL-STD-202, Method 201 & 204
Solder Conditions <sup>1</sup>	240°C for 10 seconds max.
Thermal Cycle	MIL-STD-883, Method 1010, B

<sup>\*</sup> Because this product is based on AT-strip technology, not all frequencies in the range stated are available. Contact the factory for availability of specific frequencies.

MtronPTI reserves the right to make changes to the product(s) and service(s) described herein without notice. No liability is assumed as a result of their use or application.

<sup>&</sup>lt;sup>1</sup> See soldering conditions, Figure "2".