

HAS SERIES - 60 WATT

DESCRIPTION

HAS DC/DC converters are low-cost, industry standard, half-brick converters. The HAS features 2:1 input voltage, excellent efficiency, and open-frame packaging technology. The HAS operates over a range of -40°C to 100°C and has a built-in input pi filter that helps to ensure low noise operation. Available in several input and output combinations, the HAS is designed for industrial, telecom, and networking applications.



TECHNICAL SPECIFICATIONS

Input	
Voltage Dange	
Voltage Range	
24 VDC Nominal	18 - 36 VDC
48 VDC Nominal	36 - 72 VDC
Reflected Ripple	25 mA
Input Reverse Voltage Protection	Shunt Diode

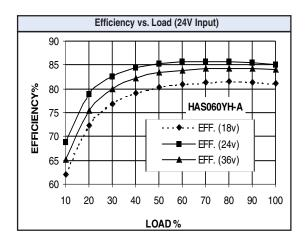
Output	
Setpoint Accuracy	±1%
Line Regulation V _{in} Min V _{in} Max., I _{OUT} Rated	±0.2% Vout
Load Regulation I _{OUT} Min I _{OUT} Max., V _{In} Nom.	±0.2% Vout
Remote Sense Headroom	0.5 VDC
Minimum Output Current	10 % lout Rated
Dynamic Regulation, Loadstep	25% l _{out}
Pk Deviation	4% Vout
Settling Time	500 μs
Voltage Trim Range	±10%
Short Circuit / Overcurrent Protection	Hiccup
Current Limit Threshold Range, % of I _{OUt} Rated	110 - 140%
OVP Trip Range	115 - 140% V _{out} Nom.
Remote Shutdown Reference	Vin Negative
Shutdown Pin Current, Sourced at Off	10 mA Max.

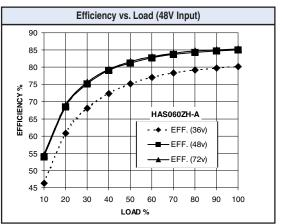
General	
Turn-On Time	10 ms
Remote Shutdown	Positive or Negative Logic
Switching Frequency	500 kHz
Isolation	
Input - Output	1500 VDC
Input - Case	1050 VDC
Output - Case	500 VDC
Temperature Coefficient	0.03%/°C
Case Temperature	
Operating Range	-40 To +100°C
Storage Range	-40 To +125°C
Thermal Shutdown Range	105 To 115°C
Humidity Max., Non-Condensing	95%
Vibration, 3 Axes, 5 Min Each	5 g, 10 - 55 Hz
MTBF† (Bellcore TR-NWT-000332)	2.5 x 10 ⁶ hrs
Safety	UL, cUL, TUV
Weight (approx.)	1.4 oz

REV. JUN 07, 2002

FEATURES

- Industry Standard Half-Brick
- Low-Cost Design
- Open-Frame Packaging
- 100°C Baseplate Operation
- 24V and 48V Inputs
- Optional Enable Logic
- 1500V Isolation
- Input Pi Filter





Notes † MTBF predictions may vary slightly from model to model. Specifications typically at 25°C, normal line, and full load, unless otherwise

Soldering Conditions: I/O pins, 260°C, ten seconds; fully compatible with commercial wave-soldering equipment.

Safety: Agency approvals may vary from model to model. Please consult factory for specific model information.

Units are water-washable and fully compatible with commercial spray or immersion post wave-solder washing equipment.



HAS SERIES - 60 WATT

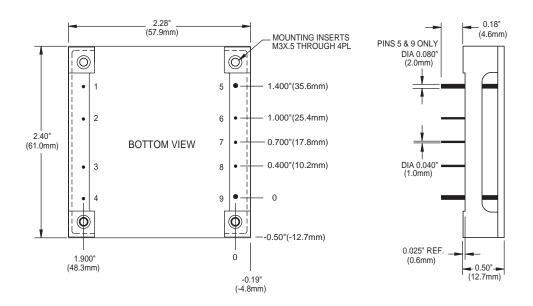
MODELS - (See the last page of section for options.)

MODEL	INPUT VOLTAGE (VOLTS)	INPUT VOLTAGE Range (Volts)	MAXIMUM INPUT CURRENT (AMPS)*	OUTPUT Voltage (volts)	RATED OUTPUT CURRENT (AMPS)	RIPPLE & NOISE pk-pk (mV)	TYPICAL Efficiency**
HASO40YE-AN	24	18-36	2.8	3.3	12	100	80%
HASO50YG-AN	24	18-36	3.5	5	10	150	81%
HASO50YH-A	24	18-36	3.4	12	4.2	100	84%
HASO60ZH-A	48	36-75	2	12	5	150	85%

NOTES:

- * Maximum input current at minimum input voltage, maximum rated output power.
- ** At nominal V_{in} , rated output.

MECHANICAL DRAWING



Thermal Impedance			
Natural Convection 100 LFM 200 LFM 300 LFM 400 LFM	7.9 °C/W 6.8 °C/W 4.9 °C/W 3.6 °C/W 3.0 °C/W		
Note: Thermal impedance data			

Thermal impedance data is dependent on many environmental factors. The exact thermal performance should be validated for specific application.

Pin	Function
1	^{-V} in
2	Case
3	On/Off
4	^{+V} in
5	^{-V} out
6	-Sense
7	Trim
8	+Sense
9	+Vout

Tolerances			
Inches: .XX ± 0.020 .XXX ± 0.010	(Millimeters) .X ± 0.5 .XX ± 0.25		
Pin: ± 0.002	± 0.05		
(Dimensions as listed unless otherwise specified.)			



OPTIONS

When ordering equipment options, use the following suffix information. Select the option(s) that you prefer and add them to the model number. Example ordering options are located below the options table.

OPTION	SUFFIX	APPLICABLE SERIES	REMARKS
Negative Logic	gative Logic N HAS, HBD, HBS, HES, HLD, LES, QBS, QES, QLS, TES, TQD		TTL "Low" Turns Module ON TTL "High" Turns Module OFF
Lucent-Compatible	Т	HAS, HBD, HBS, HES, HLS, QBS, QES, QLS	
Terminal Strip	TS	XWS, XWD, XWT	
Trim	1	IAS, LES	
Enable	2	IAD, IAS, LES, SMS	
Trim and Enable	3	IAS, LES	
Current Share	4	SMS	
Headerless	Υ	Encapsulated EWS, IWS, OWS	
Pin Length and Heatsink Options 0.110" (2.8mm) Pin Length	8	All Units (Except SMS)	Standard Pin Length is 0.180" (4.6mm)
0.150" (3.8mm) Pin Length	9	All Units (Except SMS)	
0.24" (6.1mm) Horizontal Heatsink	1H	All Units (All Units Except DIP, HLS, HLD, QLS, SIP, SM, TLD, and TKD Packages)	Includes Thermal Pad
0.24" (6.1mm) Vertical Heatsink	1V	All Units (All Units Except DIP, HLS, HLD, QLS, SIP, SM, TLD, and TKD Packages)	Includes Thermal Pad
0.45" (11.4mm) Horizontal Heatsink	2H	All Units (All Units Except DIP, HLS, HLD, QLS, SIP, SM, TLD, and TKD Packages)	Includes Thermal Pad
0.45" (11.4mm) Vertical Heatsink	2V	All Units (All Units Except DIP, HLS, HLD, QLS, SIP, SM, TLD, and TKD Packages)	Includes Thermal Pad
0.95" (24.1mm) Horizontal Heatsink 3H		All Units (All Units Except DIP, HLS, HLD, QLS, SIP, SM, TLD, and TKD Packages)	Includes Thermal Pad
0.95" (24.1mm) Vertical Heatsink	3V	All Units (All Units Except DIP, HLS, HLD, QLS, SIP, SM, TLD, and TKD Packages)	Includes Thermal Pad

Example Options:

 $\label{eq:hbs050ZG-ANT3V} HBS050ZG-A \ with \ negative \ logic, \ Lucent-compatible \ trim, \ and \ 0.95"\ vertical \ heatsink. \\ LES015YJ-3N = LES015YJ \ with \ optional \ trim \ and \ enable, \ negative \ logic.$

QBS066ZG-AT8 = QBS066ZG-A with Lucent-compatible trim and 0.110" pin length.

NUCLEAR AND MEDICAL APPLICATIONS - Power-One products are not authorized for use as critical components in life support systems, equipment used in hazardous environments, or nuclear control systems without the express written consent of the respective divisional President of Power-One, Inc.

TECHNICAL REVISIONS - The appearance of products, including safety agency certifications pictured on labels, may change depending on the date manufactured. Specifications are subject to change without notice.