

# **Car Plug Cords**

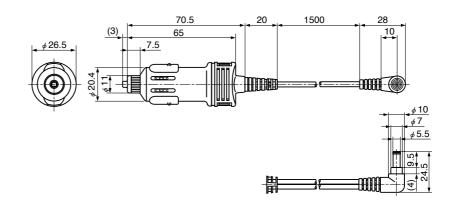
Unit: mm

#### JXP6003

#### **Car Plug Cord**







# Specifications

Input Power Supply	10.5 ∼33 V DC
Load Current	5 A Max.
Insertion Force	70 N Max.
Withdrawal Force	14.5 ∼65 N
Durability of Insertion and Withdrawal	2000 Cycles

#### Schematic

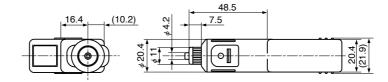
Car Plug	Cord	DC Plug
Chip Fuse	With Line	Center Pole
Contact	Without Line	Sleeve

#### JCP5000

### Car Plug Cord with AVR





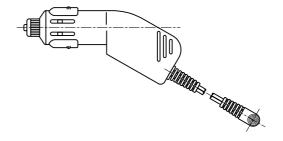


#### **JCP5000**

#### **Specifications**

Input Power Supply	10~32 V DC
Output Power Supply	3.0 ∼6.0 V DC
Load Current	500 mA
Insertion Force	70 N Max.
Withdrawal Force	14.5 ∼65 N
Durability of Insertion and Withdrawal	2000 Cycles

 $<sup>\</sup>fint We$  custom-build to your specifications.



### Schematic

Car Plug	Cord	DC Plug
Chip Fuse	Conductor	Center Pole
Contact	Shield	Sleeve