

XFA-1001-1UH

1:1 SMT TRANSFORMER

RoHS Compliant and Pb-Free Product Package: S06

Features

- Frequency Range 40 MHz to 1000 MHz
- Impedance Ratio: 1:1 Unbalanced to Unbalanced
- Low Cost and RoHS Compliant
- Industry Standard SMT package
- Available in Tape-and -Reel
- 75Ω Nominal Impedance



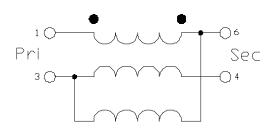
Product Description

The XFA-1001-1UH transformer is designed for applications that require small, low cost, and highly reliable surface mount components. Applications may be found in broadband, wireless, and other communications systems. These transformers are built Lead-Free and RoHS compliant. S-Parameters are available on request.

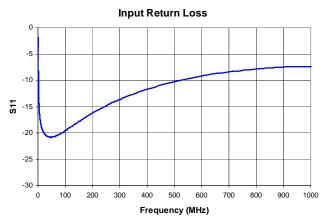
Specifications

Parameter	Specification			Unit
	Min.	Тур.	Max.	Oilit
Frequency Range	40		1000	MHz
Insertion Loss <1dB	40		200	MHz
Insertion Loss <2dB	40		600	MHz
Insertion Loss <3dB	40		1000	MHz
Impedance Ratio		1:1		
Туре	Unbalanced to Unbalanced			

Schematic

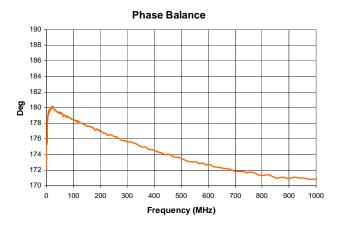


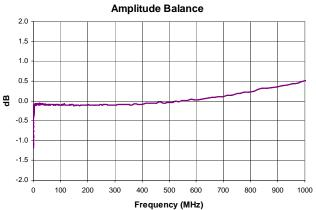




XFA-1001-1UH



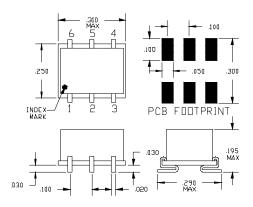




Pin Out

Pin	Name		
1	Primary DOT		
2	NC		
3	Primary		
4	Secondary		
5	NC		
6	Secondary DOT		

Package Drawing - S06



Absolute Maximum Ratings

Parameter	Rating	Unit
RF Power	+33	dBm
Operating Temperature	-40 to +85	°C
Storage Temperature	-55 to +125	°C

Exceeding any one or a combination of the Absolute Maximum Rating conditions may cause permanent damage to the device. Extended application of Absolute Maximum Rating conditions to the device may reduce device reliability. Specified typical performance or functional operation of the device under Absolute Maximum Rating conditions is not implied.

RoHS status based on EU Directive 2002/95/EC (at time of this document revision).

The information in this publication is believed to be accurate and reliable. However, no responsibility is assumed by RF Micro Devices, Inc. ("RFMD") for its use, nor for any infringement of patents, or other rights of third parties, resulting from its use. No license is granted by implication or otherwise under any patent or patent rights of RFMD. RFMD reserves the right to change component circuitry, recommended application circuitry and specifications at any time without prior notice.