EUROQUARTZ

SWCX1 SWEPT QUARTZ CRYSTALS

Radiation-Resistant Miniature Crystals

8MHz to 250MHz

FEATURES

- Radiation tolerance up to 100kRad total dose
- High shock and vibration resistance
- **Ultra-high reliability**
- **Custom designs available**
- Military and space screening available
- Low ageing
- **Critical processes performed in Class 10 cleanroom**

DESCRIPTION

SWCX1 swept quartz crystals are designed for applications requiring resistance to ionizing radiation. SWCX1 crystals are produced from cultured quartz that is electrically 'swept' at high temperature to remove interstital impurities within the crystalline structure. This process produces crystal resonators that are superior to those utilizing non-swept quartz on that they maintain their frequency and other electrical characteristics under exposure to radiation levels of 100kRad (1kGy) and greater.

Further, as such applications requiring radiation resistance typically also require various degrees of of high-reliability components, we offer these resonators in three distinct screening options to meet mission critial programme requirements from engineering to flight.

APPLICATIONS

- Military and aerospace
- Satellite
- Space exploration systems
- Deep space probes Telemetry

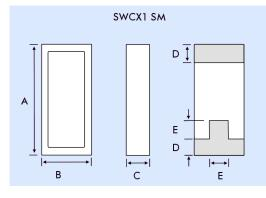
PACKAGING OPTIONS

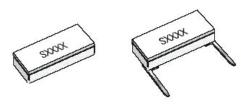
SWCX1 crystals are avaiable in SMD or leaded formats. Supplied: Tray packed (option for SM crystals) 16mm tape on 178mm or 330mm reels (only for SM crystals) Per EIA 481 (see tape and reel data sheet 10109)

PACKAGE DIMENSIONS

Dim.	SWCX1 Surface-mount (mm)	SWCX1 Leaded (03) (mm)
А	8.00	8.00
В	3.56	3.56
C (max.)	1.78	1.78
D	1.14	7.87
E	1.52	1.02
F	-	3.81

OUTLINES





ELECTRICAL SPECIFICATION

Specifications are typical unless otherwise noted.

Package Style:	SWCX1 (SM)				
· actuage c.).c.					
	SWCX1 (03)				
Frequency Range:	8.0MHz to 250.0MHz				
Motional Resistance (R1) @ 25°C					
at 32MHz:	25Ω				
at 155.2MHz:	15Ω				
Motional Capacitance (C1) @ 25°C					
at 32MHz:	6.2fF				
at 155.2MHz:	1.0fF				
Shunt Capacitance (C0) @2	25°C: 2.3pF				
Quality Factor (Q) @ 25°C:	30k				
Load Capacitance (CL)					
<50MHz	20pF				
>50MHz	2: 10pF				
Drive Level					
<50MHz	z: 500μW maximum				
>50MHz	•				
>50MH2					

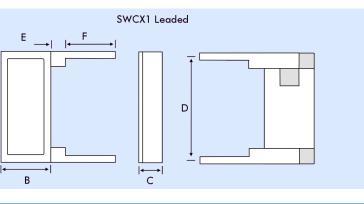
GENERAL SPECIFICATION

Specifications are typical unless otherwise noted.

Calibration Tolerance @ 25°C:	±100ppm or tighter, as required	
Temperature Stability:	Refer to CX1 AT datasheet	
Ageing First Year:	±2ppm maximum.	
Shock Survival*:	3,000g peak 0.3ms, ½ sine	
Vibration Survival:	20g, 10~2,000Hz swept sine	

TERMINATIONS - PLATING

Designation	Termination
SM1	Gold Plated
SM2	Solder Plated
SM3 / 03	Solder Dipped



EUROQUARTZ LIMITED Blacknell Lane CREWKERNE Somerset UK TA18 7HE Tel: +44 (0)1460 230000 Fax: +44 (0)1460 230001 info@euroquartz.co.uk www.euroquartz.co.uk

А

Page 1 of 2

EUROQUARTZ

SWCX1 SWEPT QUARTZ CRYSTALS

Radiation-Resistant Miniature Crystals

8MHz to 250MHz

Page 2 of 2

STANDARD TESTS AND SCREENING OPTIONS

	Code		Item	Method	Comments
S	Μ	E			
Х	Х	Х	Made with swept quartz		
Х	X		Internal visual (pre-seal)	Company internal standard	
х			PIND testing	MIL-STD-883 Method 2020 Cond. A	Performed in both width and thickness directions
Х			Radiographic inspection	MIL-STD-202 Method 209	
Х	Х		Unwanted modes	MIL-PRF-3098	Spurious mode ratio 2:1 or greater
Х	X		Low temperature storage	MIL-PRF-3098	Resistance must meet specification at this low temperature.
Х	x		Frequency and resistance over operating temperature range	MIL-PRF-3098	Measure every 2.5 degree C or tighter over operating temperature range; frequency and resistance must meet specification.
Х	X	X	Accelerated ageing	105 degree C for a minimum of 160 hours	Frequency and resistance must meet specification after ageing; maximum allowed change in series frequency 5ppm
Х	Х	Х	Seal test (fine leak)	MIL-STD-883 Method 1014 Cond. A1	
Х	Х	X	Seal test (gross leak)	MIL-STD-883 Method 1014 Cond. C	
Х	X	X	External visual (post seal)	Company internal standard	

Notes:

S: for space-based applications.

M: for military appl.ications (MIL-PRF-3098)

E: For engineering prototypes and applications not

requiring additional screening.

HOW TO ORDER SWCX1 SWEPT CRYSTALS

