

## STEVAL-IEG001V2

### Smart real-time vehicle tracking system

**Data brief** 



#### **Features**

- Real-time vehicle tracking through GPS/GSM/GPRS. Vehicle location coordinates acquired using a Telit GPS module and sent over GPRS to web server-based fleet tracking application
- The vehicle states are defined as parked, injourney, off journey and break
- Vehicle location and status tracking on webbased GUI application using APIs by thirdparty map provider OpenStreetMap
- Graphical display of information including vehicle status, location coordinates, speed,

- distance covered, GPS strength, GSM signal strength, time and date
- Car lift alarm for anti-theft feature (sensed using MEMS)
- Black box functionality: in case of vehicle crash (detected using MEMS), vehicle status and location parameters are stored in the microSD card and a text message is sent to the admin "Mobile Number" informing of the alarming situation. The text message is sent only when the vehicle is in-journey state; in all other cases alarm notification is on the web-based GUI
- Tamper and panic detection with alarm
- Detailed web-based "fleet management system" for tracking and management of vehicle location and status. Currently supports 10 vehicles. Flexibility to add/modify/remove vehicles and drivers from the menu.
   Configuration of parameters as frame-rate, emergency number and over-speed value are also supported.
- Buzzer on vehicle unit for alarm indication
- On-board user switch controls various functions
- RoHS compliant

### **Description**

The STEVAL-IEG001V2 implements a smart vehicle tracking system reference design based on GPS/GSM/GPRS. The system is built around the Cortex-M3 STM32F20x microcontroller series.

Today, tracking and navigation systems for vehicles are extensively used all over the world by public transportation units, fleet owners as well as by individuals, and are an essential component of vehicle telematics systems.

The system consists of a vehicle unit (installed inside the vehicle) and remote web server application where the vehicle status and movement data can be viewed in an intuitive way on the map.

The vehicle unit is built around Cortex-M3 STM32 microcontroller, Telit GPS (SL869) module and SAGEM GSM/GPRS module.

The vehicle unit gathers GPS information such as location coordinates, time, date, speed, in-journey distance traveled and satellites fixed and sends the data over GPRS to the web server application. This web application displays the current location and status information of the vehicle in OpenStreetMaps. The same information is displayed locally on the graphical LCD display.

This unit features the following MEMS sensors: LIS331DLH 3-axis accelerometer and yaw/pitch/roll gyroscope L3GD20. This unit also serves as theft a detection unit and senses car lift using MEMS.

In case of vehicle crash (detected using MEMS), the vehicle status and location parameters are logged within the microSD card and the same information is sent to the admin by text message, thereby implementing black box functionality.



# 1 Schematic diagrams

Figure 1. µSD connections

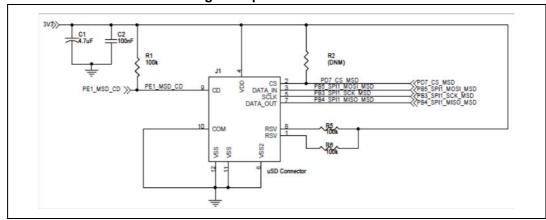


Figure 2. IrDA transceiver

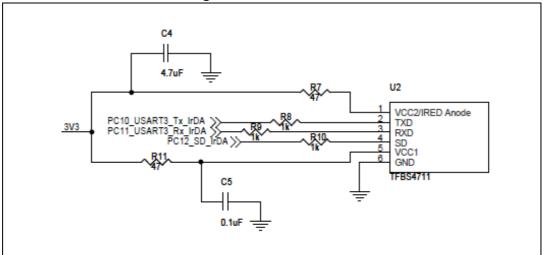
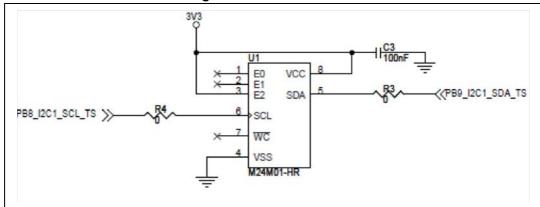
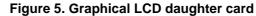


Figure 3. EEPROM section



LCD DISPLAY U3 VDD </PE8\_OLED\_D0 NC DB0 PE9\_OLED\_D1 >> ((PE10\_OLED\_D2 DB1 DB2 PE11\_OLED\_D3 >> </PE12\_OLED\_D4 PE13\_OLED\_D5 >> </PE14\_OLED\_D6 DB5 DB6 PE15\_OLED\_D7 >> DB7 </PD1\_DISP\_CS CS <<PD0\_OLED\_RES</pre> RES 15 PD4\_OLED\_R/W >> <<PD5\_DISP\_MODE\_SEL</pre> R/W D/C 17 PD14\_OLED\_E >> NC PD15\_OLED\_DISP >> -<<5∨0 NC WEG012864G

Figure 4. LCD connector on VTS motherboard



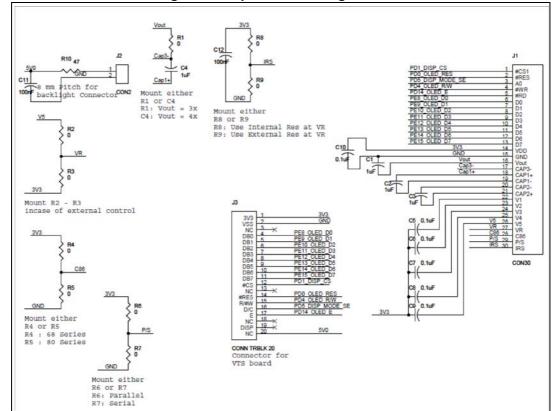


Figure 6. GPS module interface

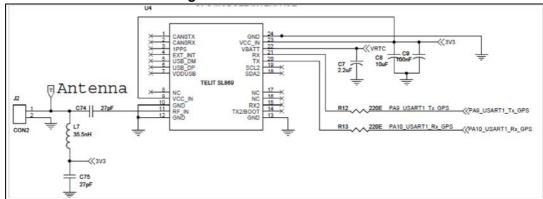
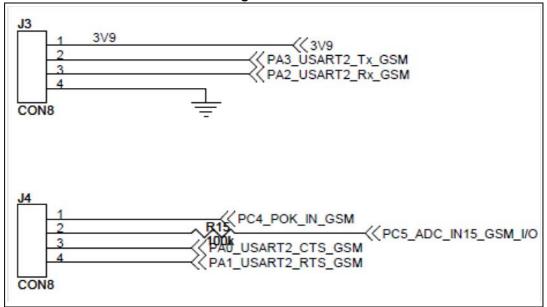


Figure 7. GSM



GSM MODULE INTERFACE

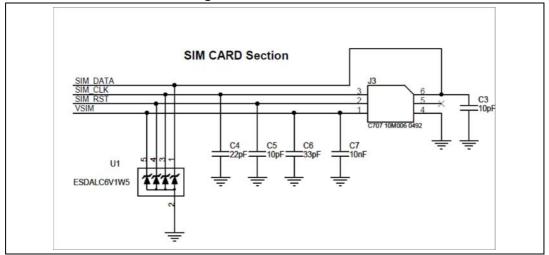
J2

VBAT

VBA

Figure 8. GSM module interface

Figure 9. SIM card section



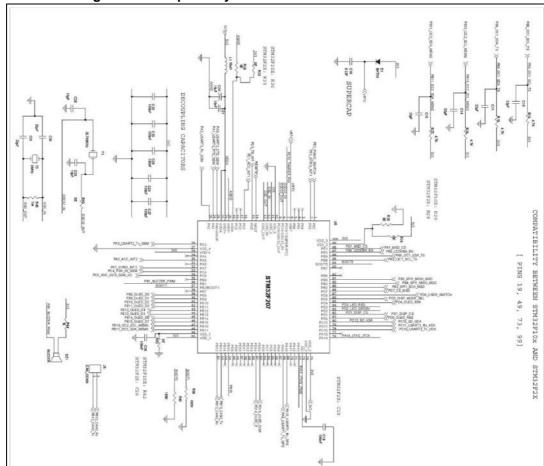


Figure 10. Compatibility between STM32F10x and STM32F20x



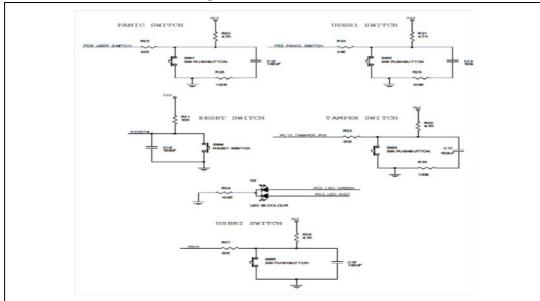


Figure 12. SWD section

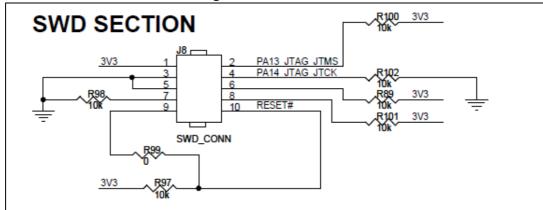


Figure 13. 5 V regulator

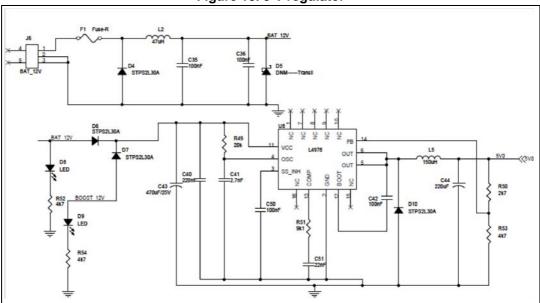


Figure 14. L6924D battery charger

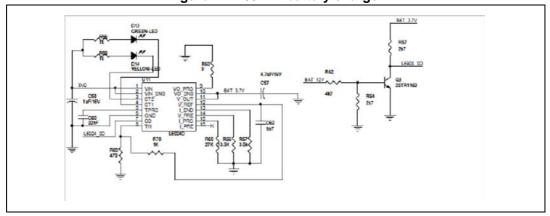


Figure 15. Voltage regulators

Figure 16. Gyroscope section

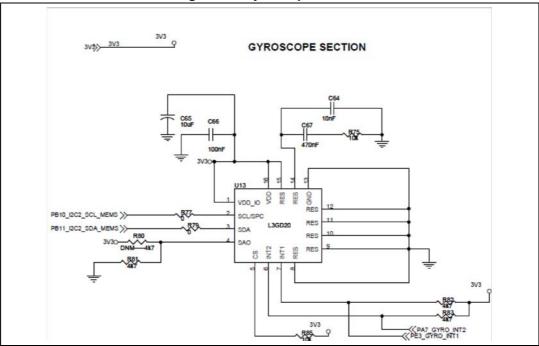
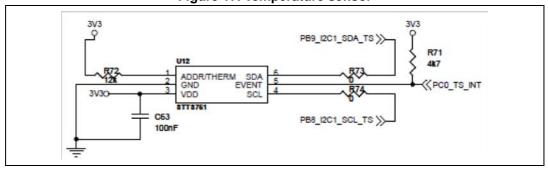


Figure 17. Temperature sensor



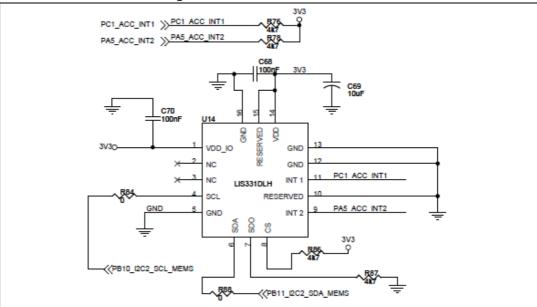


Figure 18. Accelerometer section



STEVAL-IEG001V2 Revision history

# 2 Revision history

**Table 1. Document revision history** 

Date	Revision	Changes
19-Jun-2014	1	Initial release.

#### Please Read Carefully:

Information in this document is provided solely in connection with ST products. STMicroelectronics NV and its subsidiaries ("ST") reserve the right to make changes, corrections, modifications or improvements, to this document, and the products and services described herein at any time, without notice.

All ST products are sold pursuant to ST's terms and conditions of sale.

Purchasers are solely responsible for the choice, selection and use of the ST products and services described herein, and ST assumes no liability whatsoever relating to the choice, selection or use of the ST products and services described herein.

No license, express or implied, by estoppel or otherwise, to any intellectual property rights is granted under this document. If any part of this document refers to any third party products or services it shall not be deemed a license grant by ST for the use of such third party products or services, or any intellectual property contained therein or considered as a warranty covering the use in any manner whatsoever of such third party products or services or any intellectual property contained therein.

UNLESS OTHERWISE SET FORTH IN ST'S TERMS AND CONDITIONS OF SALE ST DISCLAIMS ANY EXPRESS OR IMPLIED WARRANTY WITH RESPECT TO THE USE AND/OR SALE OF ST PRODUCTS INCLUDING WITHOUT LIMITATION IMPLIED WARRANTIES OF MERCHANTABILITY, FITNESS FOR A PARTICULAR PURPOSE (AND THEIR EQUIVALENTS UNDER THE LAWS OF ANY JURISDICTION), OR INFRINGEMENT OF ANY PATENT, COPYRIGHT OR OTHER INTELLECTUAL PROPERTY RIGHT.

ST PRODUCTS ARE NOT DESIGNED OR AUTHORIZED FOR USE IN: (A) SAFETY CRITICAL APPLICATIONS SUCH AS LIFE SUPPORTING, ACTIVE IMPLANTED DEVICES OR SYSTEMS WITH PRODUCT FUNCTIONAL SAFETY REQUIREMENTS; (B) AERONAUTIC APPLICATIONS; (C) AUTOMOTIVE APPLICATIONS OR ENVIRONMENTS, AND/OR (D) AEROSPACE APPLICATIONS OR ENVIRONMENTS. WHERE ST PRODUCTS ARE NOT DESIGNED FOR SUCH USE, THE PURCHASER SHALL USE PRODUCTS AT PURCHASER'S SOLE RISK, EVEN IF ST HAS BEEN INFORMED IN WRITING OF SUCH USAGE, UNLESS A PRODUCT IS EXPRESSLY DESIGNATED BY ST AS BEING INTENDED FOR "AUTOMOTIVE, AUTOMOTIVE SAFETY OR MEDICAL" INDUSTRY DOMAINS ACCORDING TO ST PRODUCT DESIGN SPECIFICATIONS. PRODUCTS FORMALLY ESCC, QML OR JAN QUALIFIED ARE DEEMED SUITABLE FOR USE IN AEROSPACE BY THE CORRESPONDING GOVERNMENTAL AGENCY.

Resale of ST products with provisions different from the statements and/or technical features set forth in this document shall immediately void any warranty granted by ST for the ST product or service described herein and shall not create or extend in any manner whatsoever, any liability of ST.

ST and the ST logo are trademarks or registered trademarks of ST in various countries.

Information in this document supersedes and replaces all information previously supplied.

The ST logo is a registered trademark of STMicroelectronics. All other names are the property of their respective owners.

© 2014 STMicroelectronics - All rights reserved

STMicroelectronics group of companies

Australia - Belgium - Brazil - Canada - China - Czech Republic - Finland - France - Germany - Hong Kong - India - Israel - Italy - Japan - Malaysia - Malta - Morocco - Philippines - Singapore - Spain - Sweden - Switzerland - United Kingdom - United States of America

www.st.com

12/12 DocID026581 Rev 1

