

08/07/2015

page 1 of 5

SERIES: SWI24-E **DESCRIPTION:** AC-DC POWER SUPPLY

FEATURES

- up to 24 W continuous power
- DOE Level VI, CEC, ErP Stage 2
- no load power consumption < 0.1 W
- compact size
- universal input voltage range
- over voltage, over current, and short circuit protections
- CE safety approvals

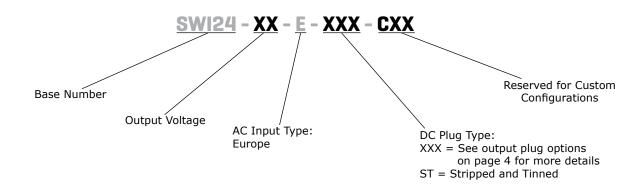




| MODEL | output voltage | output current | output power | ripple and noise¹ | efficiency level |
|------------|-------------------|-------------------|-----------------|-----------------------|---------------------|
| | (Vdc) | max (A) | max (W) | max (mVp-p) | |
| SWI24-12-E | 12 | 2 | 24 | 120 | VI |
| SWI24-15-E | 15 | 1.6 | 24 | 150 | VI |
| SWI24-24-E | 24 | 1 | 24 | 240 | VI |

Notes: 1. At full load, nominal input, 20 MHz bandwidth oscilloscope, each output terminated with 0.1 µF multilayer ceramic and 10 µF low ESR electrolytic capacitors.

PART NUMBER KEY



date 08/07/2015 | page 2 of 5

INPUT

| parameter | conditions/description | min | typ | max | units |
|---------------------------|-----------------------------------------|-----|-----|------|-------|
| voltage | | 90 | | 264 | Vac |
| frequency | | 47 | | 63 | Hz |
| current | | | | 0.58 | А |
| inrush current | at 230 Vac, full load, 25°C, cold start | | | 60 | А |
| leakage current | | | | 0.25 | mA |
| no load power consumption | | | | 0.1 | W |

OUTPUT

| parameter | conditions/description | min | typ | max | units |
|--------------|------------------------|-----|-----|-----|-------|
| regulation | | | ±5 | | % |
| hold-up time | at full load | 10 | | | ms |

PROTECTIONS

| parameter | conditions/description | min | typ | max | units |
|---------------------------|---------------------------------|-----|-----|-----|-------|
| | output shut down | | | | |
| avan valta aa musta stian | 12 Vdc output model | | | 22 | Vdc |
| over voltage protection | 15 Vdc output model | | | 32 | Vdc |
| | 24 Vdc output model | | | 45 | Vdc |
| | output shut down, auto recovery | | | | |
| | 12 Vdc output model | | | 5 | Α |
| over current protection | 15 Vdc output model | | | 4 | Α |
| | 24 Vdc output model | | | 2.5 | Α |
| short circuit protection | output shut down, auto recovery | | | | |

SAFETY & COMPLIANCE

| narameter | conditions/description | min | tvn | may | units |
|----------------------|---------------------------------------|---------------------------------------------|-----|-----|--------|
| parameter | conditions/ description | | typ | max | uiiits |
| isolation voltage | input to output at 10 mA for 1 minute | input to output at 10 mA for 1 minute 3,000 | | | Vac |
| isolation resistance | input to output at 500 Vdc | 10 | | | MΩ |
| EMI/EMC | CE | | | | |
| MTBF | as per Telcordia SR-332, 25°C | 300,000 | | | hours |
| RoHS | 2011/65/EU | | | | |

ENVIRONMENTAL

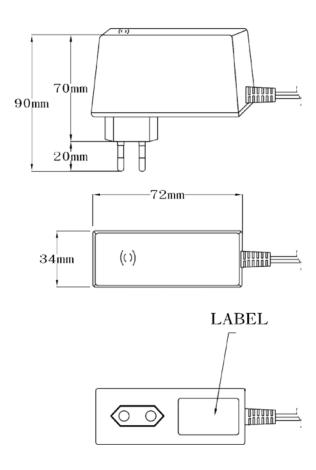
| parameter | conditions/description | min | typ | max | units |
|-----------------------|------------------------|-----|-----|-----|-------|
| operating temperature | | 0 | | 40 | °C |
| storage temperature | | -20 | | 80 | °C |
| operating humidity | non-condensing | 20 | | 80 | % |
| storage humidity | non-condensing | 10 | | 90 | % |

MECHANICAL

| parameter | conditions/description | min | typ | max | units |
|------------|------------------------|-----|-----|-----|-------|
| dimensions | 72 x 34 x 90 | | | | mm |
| inlet plug | Europe | | | | |
| weight | | | 154 | | g |

MECHANICAL DRAWING

units: mm



DC CORD

units: mm

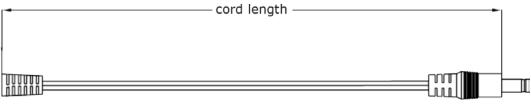
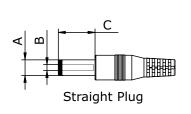


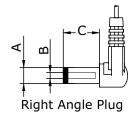
Table 1

| MODEL NO. | CABLE | CORD LENGTH |
|------------|----------------|--------------|
| SWI24-12-E | UL2468, 20 AWG | 1,500 mm ±30 |
| SWI24-15-E | UL2468, 20 AWG | 1,500 mm ±30 |
| SWI24-24-E | UL2468, 22 AWG | 1,500 mm ±30 |

OUTPUT PLUG OPTIONS

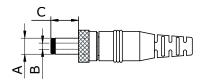
Standard DC Plug





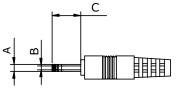
| Size | Α | В | С | Unit |
|------|-----|------|-----|------|
| 5 | 5.5 | 2.1 | 9.5 | mm |
| 6 | 5.5 | 2.5 | 9.5 | mm |
| 7 | 3.5 | 1.35 | 9.5 | mm |
| 8 | 3.8 | 1.35 | 9.5 | mm |
| 9 | 3.8 | 1.05 | 9.5 | mm |

Locking DC Plug

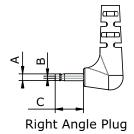


| Size | Α | В | С | Unit |
|------|-----|-----|-----|------|
| 10 | 5.5 | 2.1 | 9.5 | mm |
| 11 | 5.5 | 2.5 | 9.5 | mm |

EIAJ DC Plug

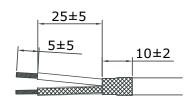




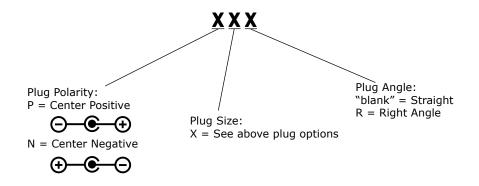


| Size | EIAJ | Α | В | C | Unit |
|------|--------|------|-----|-----|------|
| 12 | EIAJ-1 | 2.35 | 0.7 | 9.5 | mm |
| 13 | EIAJ-2 | 4.0 | 1.7 | 9.5 | mm |
| 14 | EIAJ-3 | 4.75 | 1.7 | 9.5 | mm |

Stripped and Tinned



DC Plug Type



^{*}Contact CUI for additional plug options

REVISION HISTORY

| rev. | description | date |
|------|-----------------|------------|
| 1.0 | initial release | 08/07/2015 |

The revision history provided is for informational purposes only and is believed to be accurate.



Headquarters 20050 SW 112th Ave. Tualatin, OR 97062 800.275.4899

Fax 503.612.2383 cui.com techsupport@cui.com

This device complies with part 15 of the FCC Rules. Operation is subject to the following two conditions:

- (1) This device may not cause harmful interference, and
- (2) this device must accept any interference received, including interference that may cause undesired operation.

CUI offers a one (1) year limited warranty. Complete warranty information is listed on our website.

CUI reserves the right to make changes to the product at any time without notice. Information provided by CUI is believed to be accurate and reliable. However, no responsibility is assumed by CUI for its use, nor for any infringements of patents or other rights of third parties which may result from its use.

CUI products are not authorized or warranted for use as critical components in equipment that requires an extremely high level of reliability. A critical component is any component of a life support device or system whose failure to perform can be reasonably expected to cause the failure of the life support device or system, or to affect its safety or effectiveness.