

Surface Mount Schottky Rectifier Reverse Voltage 20~45V Forward Current 3A

Features

- Super Low VF Schottky barrier diodes
- Very low profile typical height of 1.0 mm
- Low forward voltage drop
- · Low leakage current
- Moisture sensitivity: level 1, per J-STD-020
- AEC-Q101 qualified
- High temperature soldering guaranteed: 260 °C/10 seconds
- Halogen-free according to IEC 61249-2-21 definition





eSGA (SOD-123FL)

Typical Applications

For use of fast swiching in RF module, lighting, cellular phone, portable device, power supplies and other consumer applications.

Maximum Ratings (TA = 25 °C unless otherwise noted)								
Parameter	Symbol	FS32	FS33	FS34	FS345	Unit		
Maximum repetitive peak reverse voltage	VRRM	20	30	40	45	V		
Maximum RMS voltage	VRMS	14	21	28	31.5	V		
Maximum DC blocking voltage	VDC	20	30	40	45	V		
Maximum average forward rectified current	IF(AV) ¹⁾	3.0				А		
	IF(AV) ²⁾	2.0						
Peak forward surge current 8.3 ms single half sinewave superimposed on rated load	IFSM	60			А			
Operating junction temperature range	TJ	- 55 to + 150			°C			
Storage temperature range	T_{STG}	- 55 to + 150			°C			

Electrical Characteristics (TA = 25 °C unless otherwise noted)								
Parameter	Test Conditions	Symbol	FS32	FS33	FS34	FS345	Unit	
Maximum instantaneous forward voltage	IF=3A,TA=25℃	V _F	0.51				Volts	
Maximum DC reverse current	TA=25°C	I _R	30				uA	
at rated DC blocking voltage	TA=125°C		10				mA	
Typical junction capacitance	4.0 V, 1 MHz	CJ	195			pF		
Typical thermal resistance juntion to mount ¹⁾ R _{θJM}			30			°C/W		
	juntion to ambient ²⁾	$R_{\theta JA}$	100				7 5/1	

Note:1),The thermal resistance from junction to mount,mounted on aluminum P.C.B with recommended copper pads

2), The thermal resistance from junction to ambient, mounted on P.C.B with 5x5mm copper pads, 2 OZ, FR4 PCB

Surface Mount Schottky Rectifier Reverse Voltage 20~45V Forward Current 3A

Ratings and Characteristics Curves

(TA = 25°C unless otherwise noted)

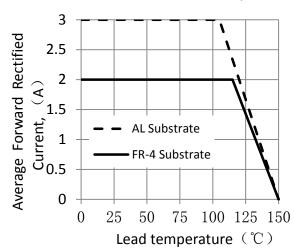


Figure 1. Forward Current Derating Curve

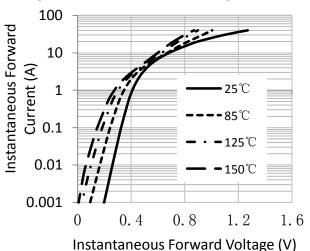


Figure 3. Typical Instantaneous Forward Characteristics

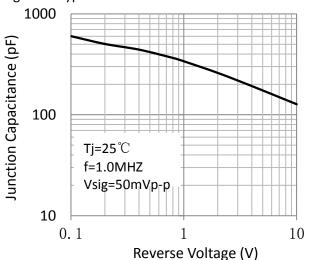
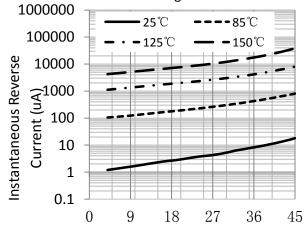


Figure 5. Typical Junction Capacitance

Bo Gorward Surge Current 20 100 Number of Cycles at 60Hz

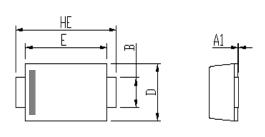
Figure 2.Maximum Non-Repetitive Peak Forward Surge Current



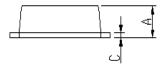
Instantaneous Reverse Voltage (V)
Figure 4. Typical Reverse Characteristics

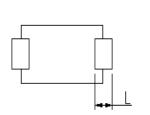
Surface Mount Schottky Rectifier Reverse Voltage 20~45V Forward Current 3A

Package Outline Dimensions

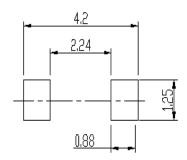


DIM	Unit: mm		Unit: inch		
	MIN	MAX	MIN	MAX	
Α	0.9	1.08	0.035	0.043	
A1	0	0.1	0.000	0.004	
В	0.85	1.05	0.033	0.041	
С	0.1	0.25	0.004	0.010	
D	1.7	2	0.067	0.079	
Е	2.9	3.1	0.114	0.122	
L	0.43	0.83	0.017	0.033	
HE	3.5	3.9	0.138	0.154	





Soldering footprint

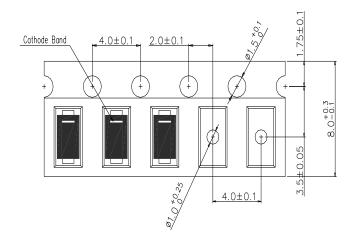


Packing Information

Packing quantities:

3000 pcs/Reel, 40 Reels/Box; 8mm Tape, 7" Reel

Tape & Reel Specification





Surface Mount Schottky Rectifier Reverse Voltage 20~45V Forward Current 3A

Disclaimers

These materials are intended as a reference to assist our customers in the selection of the Suzhou Good-Ark product best suited to the customer's application; they do not convey any license under any intellectual property rights, or any other rights, belonging to Suzhou Good-Ark Electronics Co., Ltd.or a third party.

Suzhou Good-Ark Electronics Co., Ltd. assumes no responsibility for any damage, or infringement of any third-party's rights, originating in the use of any product data, diagrams, charts, programs, algorithms, or circuit application examples contained in these materials.

All information contained in these materials, including product data, diagrams, charts, programs and algorithms represents information on products at the time of publication of these materials, and are subject to change by Suzhou Good-Ark Electronics Co., Ltd. without notice due to product improvements or other reasons. It is therefore recommended that customers contact Suzhou Good-Ark Electronics Co., Ltd. or an authorized Suzhou Good-Ark Electronics Co., Ltd. for the latest product information before purchasing a product listed herein. The information described here may contain technical inaccuracies or typographical errors. Suzhou Good-Ark Electronics Co., Ltd. assumes no responsibility for any damage, liability, or other loss rising from these inaccuracies or errors. Please also pay attention to information published by Suzhou Good-Ark Electronics Co., Ltd. by various means, including our website home page. (http://www.goodark.com)

When using any or all of the information contained in these materials, including product data, diagrams, charts, programs, and algorithms, Please be sure to evaluate all information as a total system before making a final decision on the applicability of the information and products. Suzhou Good-Ark Electronics Co., Ltd. assumes no responsibility for any damage, liability or other loss resulting from the information contained herein.

The prior written approval of Suzhou Good-Ark Electronics Co., Ltd. is necessary to reprint or reproduce in whole or in part these materials.

Please contact Suzhou Good-Ark Electronics Co., Ltd. or an authorized distributor for further details on these materials or the products contained herein.